

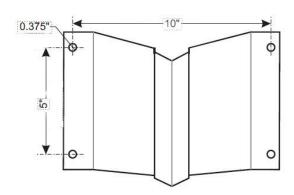
JP-2100-MB WALL MOUNTING KIT

USE CARE NOT TO DAMAGE OR SCRATCH HEATER DURING INSTALLATION



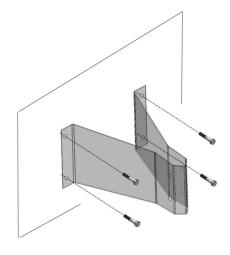
USE BRACKET AS TEMPLATE FOR HOLES/BOLTS TO THE STRUCTURE.

FASTEN TO STRUCTURAL MEMBER (S) OR DEVISE STRUCTURAL SUP-PORT TO CARRY WEIGHT OF HEAT-ER AND WIND/SNOW LOADS

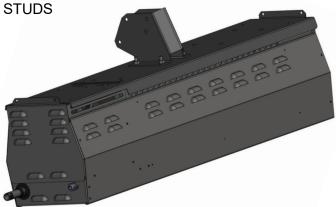




FASTEN WALL BRACKET TO STRUCTURE USING FIELD SUP-PLIED FASTENING HARDWARE. ENSURE SUFFICIENT STRENGTH AND INTEGRITY TO CARRY WEIGHT OF HEATER AND WIND/ SNOW LOADS







4

INSTALL HEATER BRACKET ON TO WALL BRACKET USING BOLTS SUPPLIED (INSERT TOP BOLT FIRST TO CARRY WEIGHT OF HEATER)

