

# FRIGATE



**VENTS-US** is a North American division of the VENTS company, the manufacturer of ventilation solutions for residential and commercial applications that provides an outstanding range of ventilation products.

VENTS-US provides complete sales service for all markets, including retail and professional ones.

The branch office and warehouse facilities are located in Cincinnati, Ohio. We distribute products through wholesalers, retailers and HVAC distributors and contractors, as well as hardware and online stores throughout the United States and Canada.

VENTS-US ia a member of HVI and HARDI Association. The products are UL, CSA and HVI certified for USA and Canada.











VentsUS.com





### WHY DO WE NEED **VENTILATION?**

1770 gallons is the average amount of air a human body consumes during the day





#### Without ventilation, 1320 gallons of room air will be filled with contaminants such as:

- Pollen and other allergens
- **Excessive moisture**
- Volatile organic compounds from building materials and office equipment
- Excess CO<sub>2</sub>
- Volatile organic compounds (VOC)

### This entails the following:

- General discomfort
- Weakness
- Headache
- Impaired concentration
- Exacerbation of chronic diseases
- Poor sleep

### **PROBLEM**

- **Cross ventilation**
- No air flow control
- No filtration
- High heat loss (in winter)
- Increased load on air conditioners (in summer)
- Depends on external weather conditions

### **SOLUTION**



- Controlled air flow
- Air is filtered
- Low costs for heating up supply air
- Low air conditioning costs
- Does not depend on external weather conditions

VentsUS.com



### FRIGATE

### **Heat and Energy recovery ventilators**

are a complete whole house ventilation system designed to bring a continuous supply of fresh air into the house while exhausting an equal amount of stale air.



### MAIN FEATURES



Fast and easy mounting due to bracket system.



Automatic recirculation damper for pressure neutral frost protection.



No drain needed (enthalpy core)



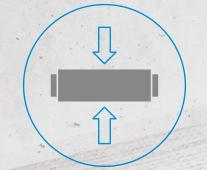
Effective ventilation overcoming high pressure in condo tower duct systems.

up to 79%

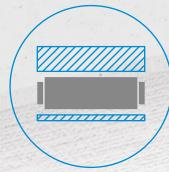
Sensible Recovery Efficiency.

0 to 100%

Built-in control board enables supply and exhaust fan independent speed adjustment from 0 to 100% right at the installation site.



Super slim steel casing - only 9" thick!



INTAKE


Perfect solution for in-ceiling installation.



Corrosion-resistant alloy with high-quality multilayer aluminium and zinc.

VentsUS.com

(%) I/ENTS-US



STALE AIR FROM ROOM

AIR SUPPLIED TO ROOM

### FILTER

· Washable MERV6 air filters in exhaust and supply air streams.

I/ENTS-US

FRESH AIR FROM OUTSIDE

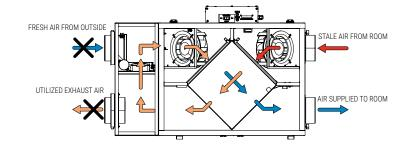
UTILIZED EXHAUST AIR

· Optional supply: anti-grease aluminium filter.



### DEFROST SYSTEM

• Energy efficient frost prevention by pressure-neutral recirculation mode. Defrost system is activated when the outdoor temperature falls below 23° F (-5° C). Recirculation defrost (R option).



Fan stop defrost (standard option)

### CONTROL


The unit incorporates an integrated automation and control system with following functions:


- Operation mode switch.
- · Air flow balancing enabled by supply and exhaust fan independent speed adjustment from 0 to 100% (percentage is displayed on built-in screen).
- · Automatic recovery core frost protection.

### HEAT/ENERGY RECOVERY CORE

recovery units) ensures efficient heat recovery.

Polystyrene cross-flow core (for heat Enthalpy core (for energy recovery units) provides both heat&humidity recovery. No drain required for enthalpy core.





2020-12

(\*) I/ENTS-US

### FANS

The Frigate ERV/HRV 80/150 EC units are equipped with high efficient electronically commutated motors with an external rotor and impeller with backward curved blades. The EC motors are featured with high performance and total speed controllable range. The electric motors and impellers are dynamically balanced.

The Frigate ERV/HRV 80/150 units are equipped with supply and exhaust centrifugal fans with backward curved blades and build-in thermal overheating protection with automatic restart. The electric motors and impellers are dynamically balanced.





The Frigate ERV/HRV 120 EC units are equipped with high efficient electronically commutated motors with an rotor and impeller with forward curved blades. The EC motors are featured with high performance and total speed controllable range. The electric motors and impellers are dynamically balanced.

The Frigate ERV/HRV 120 units are equipped with supply and exhaust centrifugal fans with forward curved blades and build-in thermal overheating protection with automatic restart. The electric motors and impellers are dynamically balanced.

## CONSTANT FLOW (CF OPTION)

The Frigate units have an automatic constant air flow control function to keep the air flow in supply and exhaust air ducts constant even in case of variable air resistance.

#### No manual balancing needed!

This function is provided with the integrated air flow control units. The electronic sensors convert the actual air flow to the analogue signal that is proportional to the air flow in the air duct. These signals are transmitted to the controller that controls the rotation speed of a respective fan in such a way that the actual rotation speed is equal to the set value.



### BALANCING

VentsUS.com

Manual balancing is a standard balancing system. Fan speed manually adjusted via the built-in control panel with independent fan speed adjustment 0-100%.



2020-12



### MODIFICATIONS

#### **FRIGATE 80 MODIFICATION**

	Motor type	HVI status	Defrost	Balancing		
Frigate ERV 80	AC	Tested at 32 °F (0 °C)				
Frigate ERV 80 R	AC	Tested at -13 °F (-25 °C)	fan defrost	manual balancing <b>CF</b> - ConstantFlow		
Frigate ERV 80 EC	EC	-	<b>R</b> - recirculation	option		
Frigate ERV 80 R EC	EC	-				



#### **FRIGATE 120 MODIFICATION**

Mo tyj		HVI status	Defrost	Balancing		
Frigate ERV 120	AC	Tested at 32 °F (0 °C)				
Frigate ERV 120 R	AC	Tested at -13 °F (-25 °C)	fan defrost	- manual balancing		
rigate ERV 120 EC EC Te		Tested at 32 °F (0 °C)	<b>R</b> - recirculation	<b>CF</b> - ConstantFlow option		
Frigate ERV 120 R EC	EC	Tested at -13 °F (-25 °C)		•		



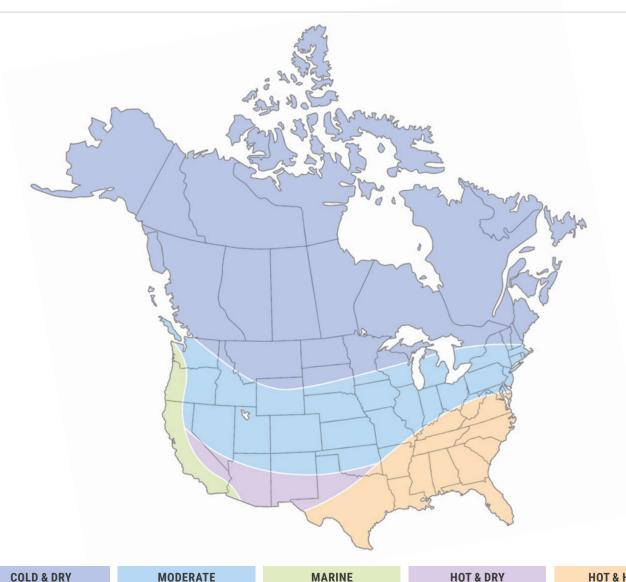
#### **FRIGATE 150 MODIFICATION**

	Motor type	HVI status	Defrost	Balancing		
Frigate ERV 150 AC		Tested at 32° F (0 °C)				
Frigate ERV 150 R	AC	-	fan defrost	- manual balancing		
Frigate ERV 150 EC EC		-	<b>R</b> - recirculation	<b>CF</b> - ConstantFlow option		
Frigate EDV 150 P EC	EC	_				





### CHOOSING BETWEEN HRV AND ERV



•	Frigate	ERV	series	
•	Frigate	ERV	EC	
	series			

- MODERATE Frigate ERV series
- Frigate ERV EC series
- Frigate HRV series
- Frigate HRV EC series

- MARINE
- Frigate ERV series Frigate ERV EC series
- Frigate HRV series
- Frigate HRV EC series

#### **HOT & DRY**

#### Frigate HRV series Frigate ERV series

 Frigate HRV EC series

#### **HOT & HUMID**

 Frigate ERV EC series

10 2020-12

VentsUS.com

( I/ENTS-US



( I/ENTS-US

VALLEYMEDE TOWERS Richmond Hill, ON

Frigate ERV 80 R Frigate ERV 100 R A50 (Push Button Timer)



Frigate ERV 80

Frigate ERV 120

CAP WEST



LOUGHEED HEIGHTS Coquitlam, BC





1708 ONTARIO

REFERENCE OBJECTS



Frigate ERV 80

THE LINK



RIVER DISTRICT





LYNN VALLEY PH 2

Frigate ERV 120 EC CF Quantity: 245



ENGLISH BAY RESIDENCES

Frigate ERV 100 A50 (Push Button Timer)
Quantity: 157



Frigate ERV 80

Frigate ERV 120

TwinFresh Expert RA1-50-2 24

FULTON

ELENORE ON FIFTH

Vancouver, BC

Frigate ERV 100 DS Frigate ERV 120 S





THE BEVERLY

Frigate ERV 120 EC Frigate ERV 120 EC CF

Frigate ERV 80

Frigate ERV 100



BRENTWOOD 3

Frigate ERV 80 EC Quantity: 221
Frigate ERV 120

PLAZA 88

Frigate ERV 120 S





13



12 2020-12 VentsUS.com







	00	EC	00	EC	00	EC	00	EC	00	E	
Specification	FRIGATE ERV 80 EC	FRIGATE ERV 80 R EC	FRIGATE	FRIGATE HRV 120 R EC	FRIGATE ERV 120 EC	FRIGATE ERV 120 F EC		FRIGATE HRV 150 R EC	FRIGATE ERV 150 EC	FRIGAT ERV 150 EC	
Maximum continuous air flow capacity (at 0.1 in. w.g.)	88 CFM	88 CFM	189 CFM	189 CFM	161 CFM	151 CFM	186 CFM	186 CFM	186 CFM	186 CF	
Sensible recovery efficiency at 32°F (0`C)	73%	73%	62%	62%	71%	71%	69%	69%	73%	73%	
Apparent Sensible Effectiveness at 32°f (0`C)	82%	82%	69%	69%	78%	78%	78%	78%	82%	82%	
Air filters (supply/exhaust)	MERV6/MERV6										
Sound level	1.4 S	Sones	1.9	Sones	1.5 9	1.5 Sones		2.1 Sones		1.9 Sones	
Power consumption	61 W	61 W	204 W	204 W	175 W	128 W	186 W	186 W	186 W	186 W	
Recovery core	Enth	nalpy	Polys cros	olystyrene Enthalpy Polystyrene cross-flow		styrene s-flow	Enthalpy				
Duct diameters					5 in						
Slim casing	9	1/8"	g 5/8"			5/8"	9	5/8"	9 5/8"		
Dimensions (H x W x D)	9 <sup>1/8</sup> " x 20 <sup>1/8</sup> " x 21 <sup>1/8</sup> "										
Defrost system					Fan c	lefrost					
					Recirc	ulation					
Available options			С	onstantFlow	function (no	manual ba	llancing need	ed)			
Wall controls				9	Oraces.		19				
				Timer A50	Control P3-1-30		Control pan AC208EM2-	el +LP			
Accessories compatibility								(ME		Ŏ	
	Backdraft da KOM U 1		Air disk valve A 125 VRF	Air disk valve AM 125 VRF		s DMZ x610	Doors DMZ1 762x762	Clamp C 125		Clamps CZ 125	
Warranty	1000 0 1			7.111 120 1111		ears	1021102	0 120	•	JZ 120	
SZ100 B. HVI GERTIFIED	-	-	-	-	<b>✓</b>	~	-	-	-	-	
CERTIFIED	-	-	-	-	-	-	-	-	-	-	
(areo											



VENTS-US reserves the rights to modify any of its products' features, designs, components and specifications at any time and without notice to maintain the development and quality of manufactured goods.

12/2020